

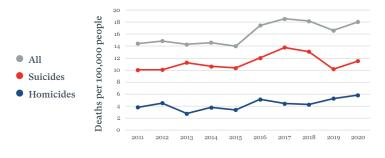
Gun Violence in West Virginia

OVERVIEW

In an average year, 330 people die and 788 are wounded by guns in West Virginia. West Virginia has the 7th-highest rate of gun violence in the US.

GUN DEATHS OVER TIME

In West Virginia, the rate of gun deaths increased 25% from 2011 to 2020, compared to a 33% increase nationwide. The rate of gun suicides increased 15% and gun homicides increased 53% compared to a 12% increase and 70% increase nationwide, respectively.





Data on states, congressional districts, and counties: EveryStat.org

COST OF GUN VIOLENCE

GUN DEATHS BY INTENT

West Virginia has the 14th-highest societal cost of gun violence in the US at \$2,406 per resident each year. Gun deaths and injuries cost West Virginia \$4.3 billion each year, of which \$75.5 million is paid by taxpayers.

SOURCES:

Gun deaths: CDC, WONDER, five-year average: 2016-2020.

Gun violence trends: CDC, WONDER, 2011–2020. Gun iniuries: Ted R. Miller, David Swedler, and Kate

Schnippel analysis of HCUP nonfatal injury: 2019.

Cost of gun violence: Ted R. Miller and Bruce Lawrence analysis of CDC fatal injury: 2019 and HCUP nonfatal injury: 2019.

Rankings are based on the 50 states and Washington, DC, with first being highest, 51st lowest. Death and injury rankings are based on rates, economic cost rankings are based on average societal per-resident cost. Overall state gun violence rankings are calculated by adding count of gun deaths plus count of nonfatal gun injuries divided by population.

Totals do not always sum to 100% due to rounding.

EveryStat.org

Suicides 71% Homicides 23% Unintentional 2% Undetermined 1% Shootings by Police 2%

In West Virginia, 71% of gun deaths are suicides

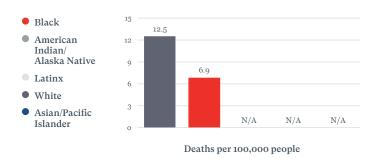
and 23% are homicides. This is compared to

59% and 38% nationwide, respectively.

GUN SUICIDES AND SUICIDE ATTEMPTS

Every year, an average of 236 people in West Virginia die by gun suicides and 44 are wounded by gun suicide attempts—a rate of 12.1 suicides and 2.5 suicide attempts per 100,000 people. West Virginia has the 4th-highest rate of gun suicides and gun suicide attempts in the US.

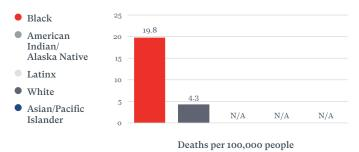
Gun Suicides By Race/Ethnicity in West Virginia



GUN HOMICIDES AND ASSAULTS

Every year, an average of 81 people in West Virginia die by gun homicides and 237 are wounded by gun assaults—a rate of 5.0 homicides and 13.2 assaults per 100,000 people. West Virginia has the 20thhighest rate of gun homicides and gun assaults in the US. In West Virginia, 73% of all homicides involve a gun, compared to 76% nationwide.

Gun Homicides By Race/Ethnicity in West Virginia



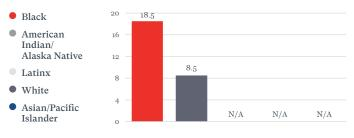
CHILDREN AND TEENS GUN DEATHS

Guns are the 2nd-leading cause of death among children and teens in West Virginia. In West Virginia, an average of 16 children and teens die by guns every year, of which 58% of these deaths are suicides and 36% are homicides. In the US, 35% of all gun deaths among children and teens are suicides and 60% are homicides.

INTIMATE PARTNER HOMICIDES

In 2019, 11 women were fatally shot by an intimate partner in West Virginia. 73% of female intimate partner homicide victims were killed with a gun, compared to 67% nationwide.

Intimate Partner Homicides by Race/Ethnicity in West Virginia



Deaths per 1 million adults

SOURCES:

Gun suicides and gun homicides: CDC, WONDER, five-year average: 2016-2020. Homicides include shootings by police.

Gun suicide attempts and gun assaults: Ted R. Miller, David Swedler, and Kate Schnippel analysis of HCUP nonfatal injury: 2019.

Children and teens gun deaths: CDC, WONDER, five-year average: 2016-2020, ages 0-19; Leading causes of death: CDC, WONDER, 2020, ages 1-19.

Intimate partner homicides: CDC, National Violent Death Reporting System, 2019; Intimate partner homicides by race and ethnicity: CDC, National Violent Death Reporting System, 2018–2019.

Note: Gun violence data on EveryStat and in this fact sheet includes individuals who die or are wounded by guns and visit a hospital for care. The impact of gun violence extends far beyond those who are killed or physically injured, but data on those who witness gun violence, are threatened with a gun, or know or care for someone wounded or killed is not systematically collected at this time.

EveryStat.org