

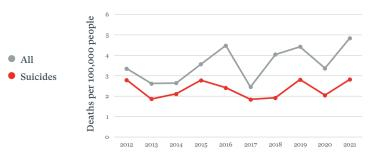
Gun Violence in Hawaii

OVERVIEW

In an average year, 61 people die and 135 are wounded by guns in Hawaii. Hawaii has the 2ndlowest rate of gun violence in the US.

GUN DEATHS OVER TIME

In Hawaii, the rate of gun deaths increased 44% from 2012 to 2021, compared to a 39% increase nationwide. The rate of gun suicides increased 1% compared to a 19% increase nationwide. Data on gun homicides was not consistently available in Hawaii during this time period.





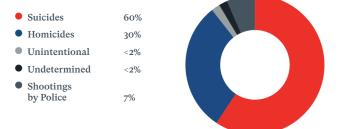
Data on states, congressional districts, and counties: EveryStat.org

COST OF GUN VIOLENCE

Hawaii has the 4th-lowest societal cost of gun violence in the US at \$637 per resident each year. Gun deaths and injuries cost Hawaii \$901.4 million each year, of which \$19.0 million is paid by taxpayers.

GUN DEATHS BY INTENT

In Hawaii, 60% of gun deaths are suicides and 30% are homicides. This is compared to 57% and 40% nationwide, respectively.



SOURCES:

Gun deaths: CDC, WONDER, four-year average: 2018-2021.

Gun violence trends: CDC, WONDER, 2012-2021.

Gun injuries: Ted R. Miller, David Swedler, and Kate Schnippel analysis of HCUP nonfatal injury: 2019.

Cost of gun violence: Ted R. Miller and Bruce Lawrence analysis of CDC fatal injury: 2019 and HCUP nonfatal injury: 2019.

Rankings are based on the 50 states and Washington, DC, with first being highest, 51st lowest. Death and injury rankings are based on rates, economic cost rankings are based on average societal per-resident cost. Overall state gun violence rankings are calculated by adding count of gun deaths plus count of nonfatal gun injuries divided by population.

Totals do not always sum to 100% due to rounding.

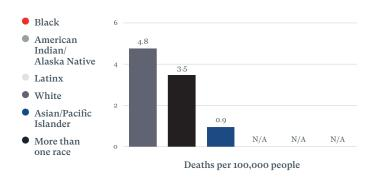
EveryStat.org

Updated: May 2023

GUN SUICIDES AND SUICIDE ATTEMPTS

Every year, an average of 36 people in Hawaii die by gun suicides—a rate of 2.4 suicides per 100,000 people. Hawaii has the 4th-lowest rate of gun suicides and gun suicide attempts in the US. The average number of gun suicide attempts is fewer than 10 per year and is therefore suppressed.

Gun Suicides By Race/Ethnicity in Hawaii



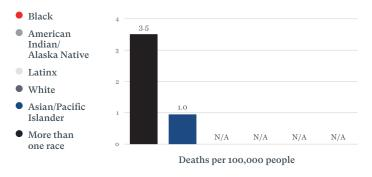
CHILDREN AND TEENS GUN DEATHS

There is insufficient data on gun deaths among children and teens for Hawaii. In the US, 33% of all gun deaths among children and teens are suicides and 62% are homicides.

GUN HOMICIDES AND ASSAULTS

Every year, an average of 22 people in Hawaii die by gun homicides and 64 are wounded by gun assaults—a rate of 1.6 homicides and 4.5 assaults per 100,000 people. Hawaii has the 4th-lowest rate of gun homicides and gun assaults in the US. In Hawaii, 50% of all homicides involve a gun, compared to 78% nationwide.

Gun Homicides By Race/Ethnicity in Hawaii



INTIMATE PARTNER HOMICIDES

There is insufficient data on intimate partner homicides for Hawaii. In the US, 66% of female intimate partner homicide victims are killed with a gun.

SOURCES:

Gun suicides and gun homicides: CDC, WONDER, four-year average: 2018-2021. Homicides include shootings by police.

Gun suicide attempts and gun assaults: Ted R. Miller, David Swedler, and Kate Schnippel analysis of HCUP nonfatal injury: 2019.

Children and teens gun deaths: CDC, WONDER, four-year average: 2018–2021, ages 0–19; Leading causes of death: CDC, WONDER, 2021, ages 1–19.

Intimate partner homicides: CDC, National Violent Death Reporting System, 2020; Intimate partner homicides by race and ethnicity: CDC, National Violent Death Reporting System, 2016–2020.

Note: Gun violence data on EveryStat and in this fact sheet includes individuals who die or are wounded by guns and visit a hospital for care. The impact of gun violence extends far beyond those who are killed or physically injured, but data on those who witness gun violence, are threatened with a gun, or know or care for someone wounded or killed is not systematically collected at this time.

EveryStat.org

Updated: May 2023