

Gun Violence in Alabama

OVERVIEW

In an average year, 1,149 people die and 3,065 are wounded by guns in Alabama. Alabama has the 4th-highest rate of gun violence in the US.



Data on states, congressional districts, and counties: **EveryStat.org**

Gun deaths: CDC, WONDER, four-year average: 2018-2021.

Gun violence trends: CDC, WONDER, 2012-2021.

Gun injuries: Ted R. Miller, David Swedler, and Kate Schnippel analysis of HCUP nonfatal injury: 2019.

Cost of gun violence: Ted R. Miller and Bruce Lawrence analysis of CDC fatal injury: 2019 and HCUP nonfatal injury: 2019.

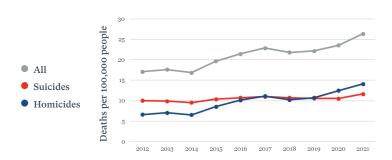
Rankings are based on the 50 states and Washington, DC with first being highest, 51st lowest. Death and injury rankings are based on rates, economic cost rankings are based on average societal per-resident cost. Overall state gun violence rankings are calculated by adding count of gun deaths plus count of nonfatal gun injuries divided by population.

Totals do not always sum to 100% due to rounding.

EveryStat.org Updated: May 2023

GUN DEATHS OVER TIME

In Alabama, the rate of gun deaths increased 54% from 2012 to 2021, compared to a 39% increase nationwide. The rate of gun suicides increased 16% and gun homicides increased 113% compared to a 19% increase and 73% increase nationwide, respectively.




COST OF GUN VIOLENCE

Alabama has the 4th-highest societal cost of gun violence in the US at \$3,134 per resident each year. Gun deaths and injuries cost Alabama \$15.4 billion each year, of which \$421.4 million is paid by taxpayers.

GUN DEATHS BY INTENT

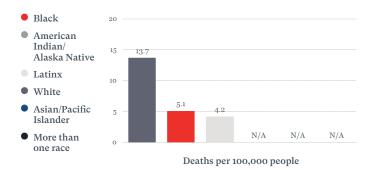
In Alabama, 49% of gun deaths are suicides and 47% are homicides. This is compared to 57% and 40% nationwide, respectively.



GUN SUICIDES AND SUICIDE ATTEMPTS

Every year, an average of 565 people in Alabama die by gun suicides and 96 are wounded by gun suicide attempts—a rate of 10.9 suicides and 2.0 suicide attempts per 100,000 people. Alabama has the 9th-highest rate of gun suicides and gun suicide attempts in the US.

Gun Suicides By Race/Ethnicity in Alabama



CHILDREN AND TEENS GUN DEATHS

Guns are the leading cause of death among children and teens in Alabama. In Alabama, an average of 110 children and teens die by guns every year, of which 30% of these deaths are suicides and 61% are homicides. In the US, 33% of all gun deaths among children and teens are suicides and 62% are homicides.

SOURCES:

Gun suicides and gun homicides: CDC, WONDER, four-year average: 2018–2021. Homicides include shootings by police.

Gun suicide attempts and gun assaults: Ted R. Miller, David Swedler, and Kate Schnippel analysis of HCUP nonfatal injury: 2019.

Children and teens gun deaths: CDC, WONDER, four-year average: 2018–2021, ages 0–19; Leading causes of death: CDC, WONDER, 2021, ages 1–19.

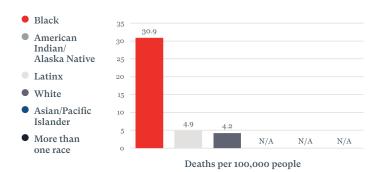
Intimate partner homicides: CDC, National Violent Death Reporting System, 2020; Intimate partner homicides by race and ethnicity: CDC, National Violent Death Reporting System, 2016–2020.

Note: Gun violence data on EveryStat and in this fact sheet includes individuals who die or are wounded by guns and visit a hospital for care. The impact of gun violence extends far beyond those who are killed or physically injured, but data on those who witness gun violence, are threatened with a gun, or know or care for someone wounded or killed is not systematically collected at this time.

GUN HOMICIDES AND ASSAULTS

Every year, an average of 549 people in Alabama die by gun homicides and 1,095 are wounded by gun assaults—a rate of 11.9 homicides and 22.3 assaults per 100,000 people. Alabama has the 4th-highest rate of gun homicides and gun assaults in the US. In Alabama, 84% of all homicides involve a gun, compared to 78% nationwide.

Gun Homicides By Race/Ethnicity in Alabama



INTIMATE PARTNER HOMICIDES

In 2020, 23 women were fatally shot by an intimate partner in Alabama. 77% of female intimate partner homicide victims were killed with a gun, compared to 66% nationwide.

Female Intimate Partner Firearm Homicides by Race/Ethnicity in Alabama

